



Poll No. 87 July 2016

Skepticism over local council elections; majority to participate

Rejection of the Jordanian option and disregard for the French initiative

Marwan Barghouthi is second choice, Fatah at the forefront

Setback in performance of "undemocratic" PA

Local council elections: skepticism in spite of desire to hold them

An opinion poll conducted by the Jerusalem Media and Communications Centre (JMCC) in cooperation with Friedrich-Ebert-Stiftung showed that the majority of those polled (55.9%) most of whom are from the Gaza Strip, do not expect that local council elections, recently ratified by the Cabinet, would be held, as opposed to 35.8% who expected the elections to be held on time.

Moreover, the majority (61.3%) of those polled said they would participate in elections if they are held, while 34.0% said they did not want to participate. It is noteworthy that a majority of 65.2% oppose holding local council elections in the West Bank without the Gaza Strip as opposed to 27.6% who said the contrary.

The Jordanian option will not help ending the occupation

The poll, which was conducted on July 8-12, 2016, on a random sample of 1,200 people, showed that the majority (73.5%) of respondents opposed a solution that includes an end to the occupation on condition that the West Bank becomes part of Jordan, as opposed to 21.6% who supported this option. Moreover, the majority of those polled, 79.9% ruled out the possibility that Israel would relinquish control over the West Bank, even if to Jordan, as opposed to 11.3% who said the contrary.

The French initiative: unknown and makes no difference either way

It is worth noting that the majority of respondents or 68.3% said they were not informed at all or very little informed about the French initiative, while only 25.8% said they were highly or moderately informed about it. In a question asked only to respondents who said they were informed about the French peace initiative as to whether it would harm or serve the Palestinian cause, a large percentage, or 48.9%, said it would not make any difference. Contrarily, 28.2% said the initiative was a good development that serves the Palestinian cause, and 18.3% said it was a bad development that would harm the Palestinian cause.

Egypt, Europe, the United States, and then Russia

In regards to a question about the marginalization of the Palestinian cause as a result of the current events in the region, a large percentage of those polled, or 15.3%, said Egypt was the most concerned with the Palestinian cause. This was followed by a close 15.1% of respondents who said the European Union was the most concerned; 13.7% said the United Nations, 11.3% said Saudi Arabia; 8.6% answered the United States, then Russia 3.8%.

Military operations are harmful

The poll showed a retreat in the percentage of those who support military operations as an appropriate response in the current situation, dropping from 50.9% in December 2012, to 42.7% in October 2014 and then to 37.3% this July. Contrarily, the percentage of those who oppose military operations and find them to be harmful to Palestinian interests rose from 42.0% in December 2012, to 50.4% in October 2014, reaching 52.9% this July.

The PA is undemocratic and freedom of expression is limited

The majority of respondents, 53.2% said they believed the Palestinian Authority (PA) was undemocratic, while 35.5% believed it was democratic. Meanwhile, the majority of those polled, or 50.9% said freedom of expression was permissible to a small extent in PA-controlled territories while 23.4% said was not permissible at all. Only 21.1% said they believed freedom of expression was largely permissible in PA-controlled territories.

The Rafah Crossing: Israel, Egypt or Hamas?

The majority of those polled, 32.8% put responsibility for the closure of the Rafah Crossing on Israel. In second place, the public was nearly split on who was more responsible, Hamas or Egypt. 26.1% said Egypt while 25.6% held Hamas responsible.

Factions and politicians: Barghouthi after the President

Fatah remains the most popular among Palestinian factions, at 33.1%, followed by Hamas, at 14.3%; the PFLP came in at 3.4%, while 35.9% of respondents said they do not trust any faction.

Furthermore, President Mahmoud Abbas (Abu Mazen) remains the most popular figure among political leaders, at 14.9%, followed by Marwan Barghouthi at 9.3%, Ismail Haniyeh at 8.8% and Mohammed Dahlan at 4.7%. Meanwhile, a large percentage, or 35.9% said they do not trust anyone.

However, if presidential elections were held today and President Abbas (Abu Mazen) did not run, a large percentage, or 14.8%, said they would vote for Marwan Barghouthi, who enjoys equal popularity among respondents in the West Bank and Gaza. He was followed by Ismail Haniyeh, at 7.8%, who had a higher percentage of supporters in the Gaza Strip, Mohammed

Dahlan followed with a close 7.4%, also with a higher percentage of supporters in the Gaza Strip.

Palestinian public opinion was split over the performance of President Abbas in doing his job. 50.6%, mostly from Gaza, said they were dissatisfied with the way in which he deals with his job as President of the PNA, as opposed to 44.6%, mostly from the West Bank, who said they were satisfied with his performance.

A similar split in opinion was over whether the President was in control of the internal situation. 50.5% said he was not control at all or was somewhat in control of the situation, most of whom were from the Gaza Strip. Contrarily, 44.9% said he is in full or is somewhat in control of the Palestinian internal situation, most of whom were from the West Bank.

It should be noted that the poll showed a setback in the public's evaluation of the PA's performance in general. The percentage of those who rate the PA's performance as good dropped from 57.4% in August of last year to 50.8% in June of this year. Contrarily, the percentage of those who assessed the PA's performance as bad rose from 41.4% last August to 46.2% this July.

Methodology:

A random sample of **1200** people over the age of 18 was interviewed face-to-face throughout the West Bank and Gaza Strip between 8^{th} and 12^{th} of July 2016. The interviews were conducted in randomly selected homes, and the subjects inside each home were also selected randomly according to Kish tables. The interviews were conducted in 130 sampling points chosen randomly according to population.

In the <u>West Bank</u> **750** people were surveyed from the following areas:

Hebron: Hebron, Sa'ir, Beit Kahil, Taffuh, Adu-dhariya, Halhul, Kharas, Dura, Yatta, Beit 'einun, Al-Rihiya, Al- Fawwar refugee camp. Jenin: Jenin, Qabatiya, Al-Yamun, Jaba', Kafr Dan, Rummana, Sanur, Beit Qad, Jenin refugee camp. Tubas: Tammun, Wadi al-Far'a. **Ramallah & al-Bireh:** Al-Bireh, Ramallah, Beituniya, Bir Zeit, Abwein, Qibya, Yabrud, Ein 'Arik, Al-'Am'ari refugee camp. Jericho: Jericho, Al-Jiftlik. Jerusalem : Al-Ram and Dahiat al Bareed, Hizma, Abu Dis, Jaba', Beit Hanina, Shu'fat, Old City, Silwan, Ras-Al-Amoud, Qalandia refugee camp. **Bethlehem**: Bethlehem, Beit Fajjar, Al-Khader, Husan, Artas, Ayda refugee camp. **Nablus**: Beit Furik, Nablus, Urif, Beit Iba, Sarra, Majdal Bani Fadel, Balata refugee camp. **Salfit**: Az-Zawyeh, Deir Istiya. **Tulkarem:** Bal'a, Tulkarem, Deir al-Ghusun, Far'un, Seida. **Qalqilya:** Qalqilya, Jayyus.

In the <u>Gaza Strip</u> : **450** people were surveyed from the following areas:

Gaza: al-Rimal a-Shamali, al-Rimal a-Janoubi, a-Zeitoun, a-Shuja'ia, a-Tufah, a-Daraj, a-Naser, a-Sheikh Radwan, Tal al-Hawa, al-Mughraga, Shati Refugee Camp . **Khan Younis**: Khan Younis, Absan al-Kabira, Abasan al-Saghira, Bani Suheila, al-Qarara, Khuza', Khan Younis Refugee Camp. **Rafah**: Rafah, Shouket a-Soufi, Rafah Refugee Camp. **Gaza North**: Jabalia, Beit Lahia, Beit Hanoun, Jabalia Refugee Camp. **Deir al-Balah**: Deir al-Balah, Burij, -Zawaydeh, Nussirat, al-Maghazi Refugee Camp, Bureij Refugee Camp, Deir al-Balah Refugee Camp.

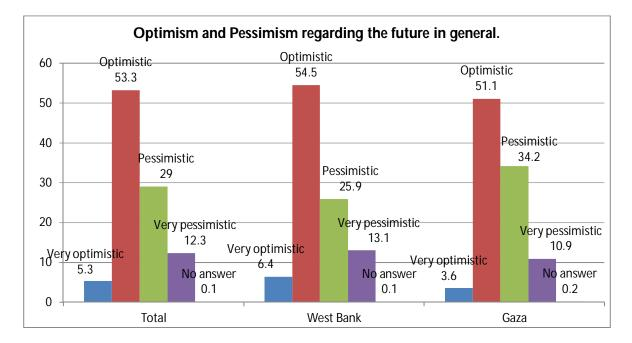
The margin of error is ± 3 percent, with a confidence level of 95%.

Sample Distribution	Occupation of Respondents
52.5% of the respondents were from the	· Students 12.3%
West Bank ,10% from Jerusalem,	· Laborers 11.4%
37.5% from the Gaza Strip.	Housewives 35.2%
	 Farmers/fishermen2.3 %
16.7% said they live in villages, 8.8% in	· Craftsmen 1.0%
refugee camps, and 74.5 % in towns/cities.	Businessmen/private business 8.0%
50.5% were male 40.5% were female	Public Sector Employees 12.2%
50.5% were male, 49.5% were female.	Private Sector Employees 6.6%
67.0 % wars married 25.0% single	· Professionals (e.g. doctors/lawyers/
67.9 % were married, 25.9%, single, 4.4% widowed 1.0 % divorced, 0.8 % no	pharmacists/engineers) 1.2%
answer.	• Unemployed 8.5%
	· Retired 1.3%,
The average age of the respondents was 36.7	• No answer 0.0%.
years.	

Results:

 $\overline{Q1. To}$ what extent do you feel optimistic or pessimistic regarding the future in general? Would you say that you are very optimistic, optimistic, pessimistic, or very pessimistic?

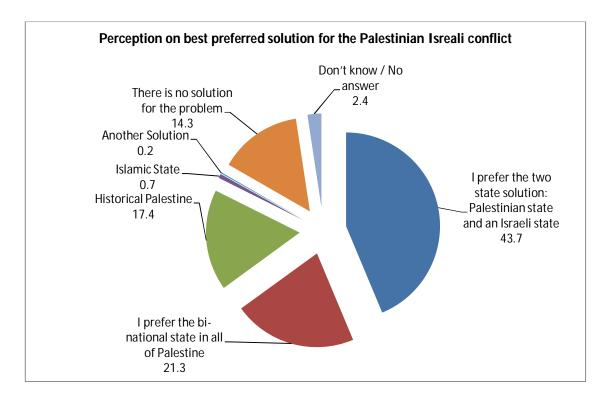
	Total	West Bank	Gaza
	n= 1200	n= 750	n=450
Very optimistic	5.3	6.4	3.6
Optimistic	53.3	54.5	51.1
Pessimistic	29.0	25.9	34.2
Very pessimistic	12.3	13.1	10.9
No answer	0.1	0.1	0.2



Q2. Some believe that the two state formula is the most preferred solution for the Palestinian-Israeli conflict; others believe that Historical Palestine cannot be divided into two states, so the best solution would be to have a bi-national state in all of Palestine where Palestinians and Israeli enjoy equal rights. Which solution do you prefer?

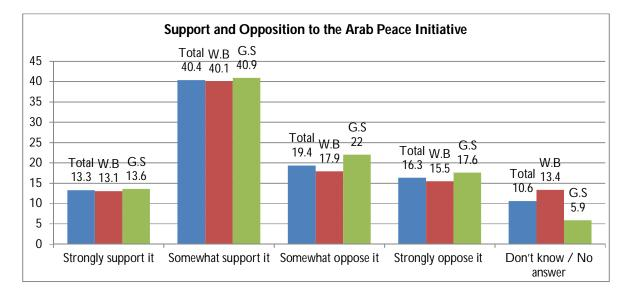
	Total	West Bank	Gaza
	n= 1200	n= 750	n=450
I prefer the two state solution: Palestinian	43.7	44.7	42.0
and an Israeli			
I prefer the bi-national state in all of	21.3	22.5	19.1
Palestine			
Historic Palestine *	17.4	15.3	20.9
Islamic state *	0.7	0.7	0.7
I prefer another solution	0.2	0.1	0.2
There is no solution for the problem	14.3	13.6	15.6
Don't know∖ no answer	2.4	3.1	1.5

* These answers were not included as part of the options read to the interviewee



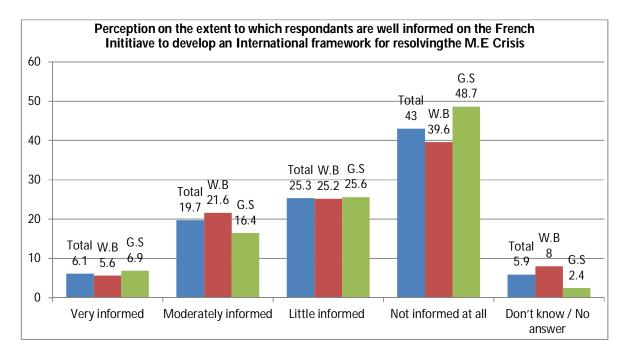
	Total West Bank		Gaza
	n= 1200	n= 750	n=450
Strongly support it	13.3	13.1	13.6
Somewhat support it	40.4	40.1	40.9
Somewhat oppose it	19.4	17.9	22.0
Strongly oppose it	16.3	15.5	17.6
Don't know \setminus no answer	10.6	13.4	5.9

Q3. To what extent do you support or oppose the Arab Peace Initiative? Do you strongly support it, somewhat support it, somewhat oppose it, or strongly oppose it?



Q4. In the context of the French initiative, an international conference was recently held in Paris in
order to develop a new international framework for resolving the Middle East crisis. How informed
are you about this initiative? Very informed, moderately or little informed, or not informed at all?

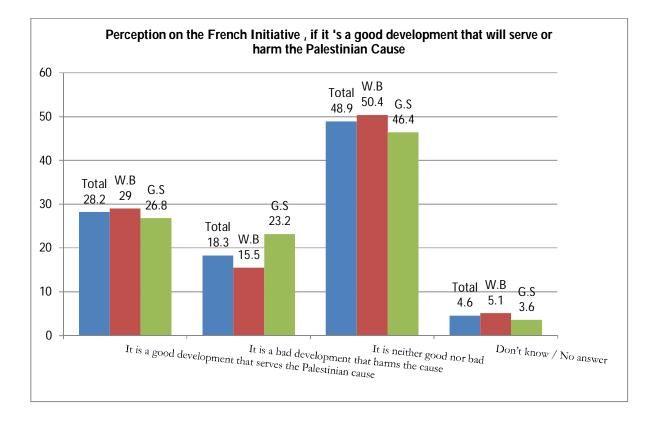
	Total	West Bank	Gaza
	n= 1200	n= 750	n=450
Very informed	6.1	5.6	6.9
Moderately informed	19.7	21.6	16.4
Little informed	25.3	25.2	25.6
Not informed at all	43.0	39.6	48.7
Don't know \setminus no answer	5.9	8.0	2.4



duber of is it a bad development that harms the eduber of is it nethol good hor bad.			
	Total West Bank		Gaza
	n= 613	n= 393	n=220
It is a good development that	28.2	29.0	26.8
serves the Palestinian cause			
It is a bad development that	18.3	15.5	23.2
harms the cause			
It is neither good nor bad	48.9	50.4	46.4
Don't know \setminus no answer	4.6	5.1	3.6

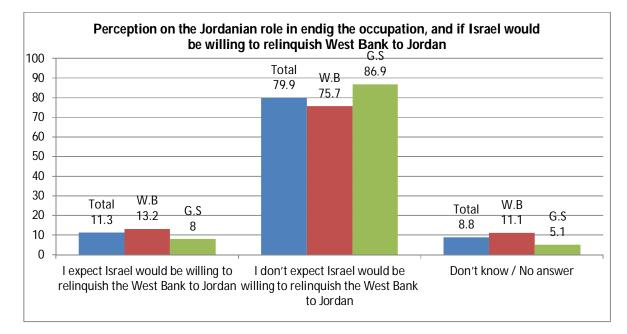
Q5. Do you consider the French initiative to be a good development that serves the Palestinian cause? Or is it a bad development that harms the cause? Or is it neither good nor bad?

* This question was asked to those who answered 'informed' in the previous question.



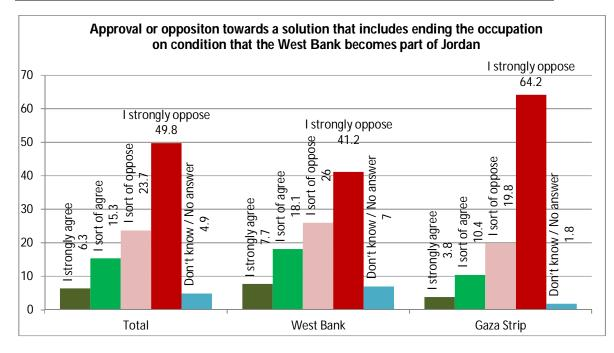
Q6. News has been recently circulating about the Jordanian role in ending the occupation. Do you expect Israel would be willing to relinquish the West Bank to Jordan or not?

	Total	West Bank	Gaza
	n= 1200	n= 750	n=450
I expect Israel would be	11.3	13.2	8.0
willing to relinquish the West			
Bank to Jordan			
I don't expect Israel would be	79.9	75.7	86.9
willing to relinquish the West			
Bank to Jordan			
Don't know \setminus no answer	8.8	11.1	5.1



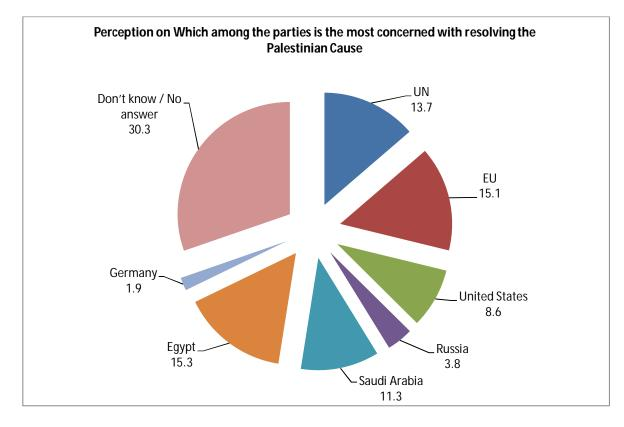
	Total	West Bank	Gaza
	n= 1200	n= 750	n=450
I strongly agree	6.3	7.7	3.8
I sort of agree	15.3	18.1	10.4
I sort of oppose	23.7	26.0	19.8
I strongly oppose	49.8	41.2	64.2
Don't know \setminus no answer	4.9	7.0	1.8

Q7. Do you agree or oppose a solution that includes ending the occupation on condition that the West Bank becomes part of Jordan?



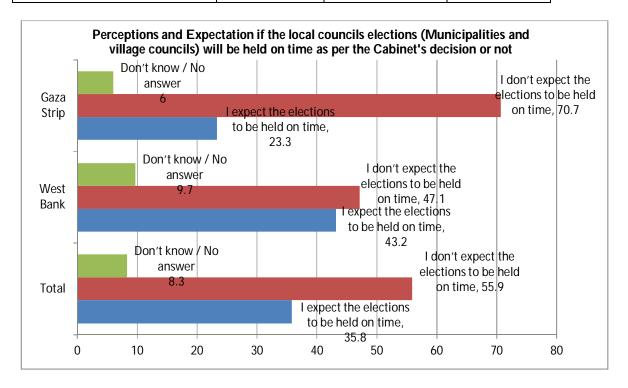
Q8. Many believe the Palestinian cause has been marginalized because of the current events in the
Arab region. Which among the following parties do you think is the most concerned with resolving the
Palestinian cause?

	Total	West Bank	Gaza
	n= 1200	n= 750	n=450
UN	13.7	12.0	16.4
EU	15.1	14.5	16.0
United States	8.6	10.9	4.7
Russia	3.8	4.9	2.0
Saudi Arabia	11.3	10.7	12.2
Egypt	15.3	12.9	19.3
Germany	1.9	2.8	0.4
Don't know \setminus no answer	30.3	31.3	29.0



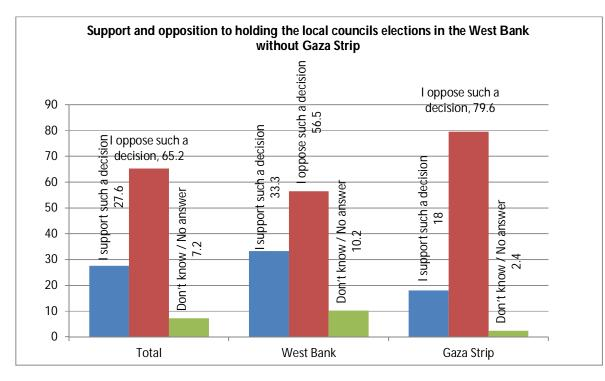
Q9. Recently, the Cabinet made a decision to hold local council elections (municipality and village council) in around three months. Do you expect these elections to be held on time or not?

Total	West Bank	Gaza
n= 1200	n= 750	n=450
35.8	43.2	23.3
55.9	47.1	70.7
8.3	9.7	6.0
	35.8 55.9	n= 1200 n= 750 35.8 43.2 55.9 47.1



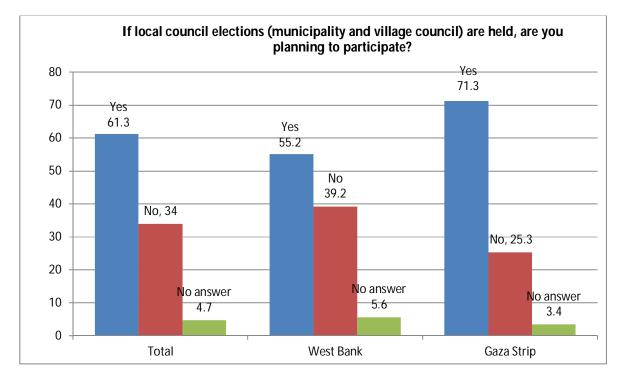
	Total	West Bank	Gaza
	n= 1200	n= 750	n=450
I support such a decision	27.6	33.3	18.0
I oppose such a decision	65.2	56.5	79.6
Don't know \setminus no answer	7.2	10.2	2.4

Q10. There is a possibility that local council elections (municipality and village council) will be held in the West Bank without the Gaza Strip. Do you support or oppose such a decision?



	Total	West Bank	Gaza
	n= 1200	n= 750	n=450
Yes	61.3	55.2	71.3
No	34.0	39.2	25.3
No answer	4.7	5.6	3.4

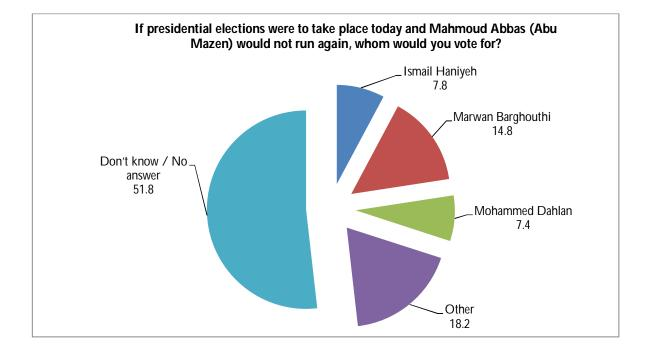
Q11. If local council elections (municipality and village council) are held, are you planning to participate?



	Total	West Bank	Gaza
	n= 1200	n= 750	n=450
Ismail Haniyeh	7.8	4.3	13.6
Marwan Barghouthi	14.8	14.7	14.9
Mohammed Dahlan	7.4	3.2	14.4
Others	18.2	17.5	19.3
Don't know\ no answer	51.8	60.3	37.8

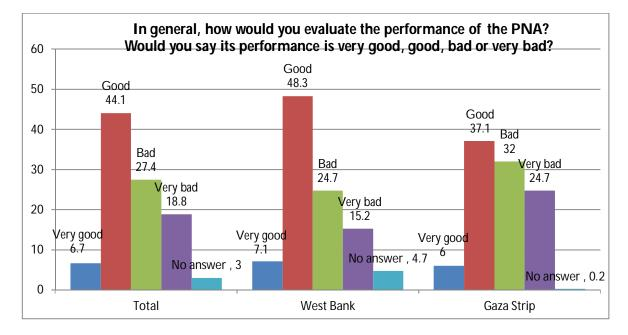
Q12. If presidential elections were to take place today and Mahmoud Abbas (Abu Mazen) would not run again, whom would you vote for?

* These answers were not included as part of the options read to the interviewee



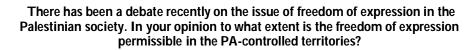
	Total	West Bank	Gaza
	n= 1200	n= 750	n=450
Very good	6.7	7.1	6.0
Good	44.1	48.3	37.1
Bad	27.4	24.7	32.0
Very bad	18.8	15.2	24.7
No answer	3.0	4.7	0.2

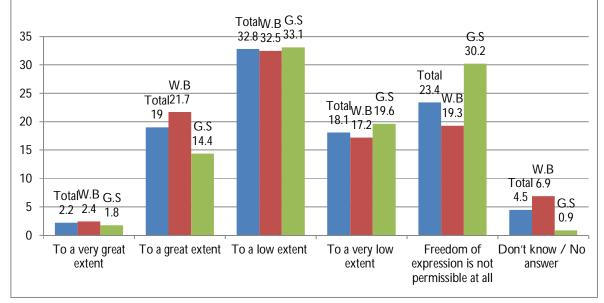
Q13. In general, how would you evaluate the performance of the PNA? Would you say its performance is very good, good, bad or very bad?



Q14. There has been a debate recently on the issue of freedom of expression in the Palestinian society. In your opinion to what extent is the freedom of expression permissible in the PA-controlled territories?

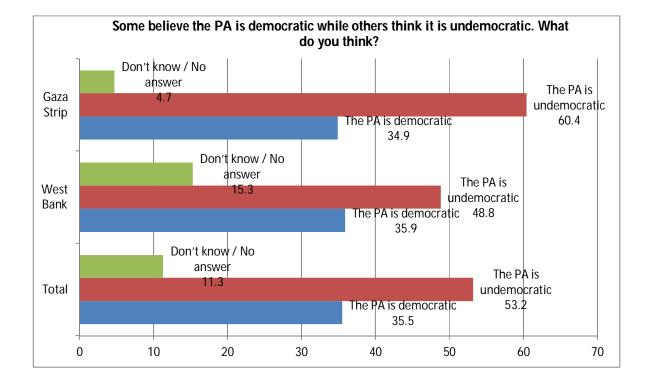
	Total	West Bank	Gaza
	n= 1200	n= 750	n=450
To a very great extent	2.2	2.4	1.8
To a great extent	19.0	21.7	14.4
To a low extent	32.8	32.5	33.1
To a very low extent	18.1	17.2	19.6
Freedom of expression is not permissible at all	23.4	19.3	30.2
Don't know \ no answer	4.5	6.9	0.9





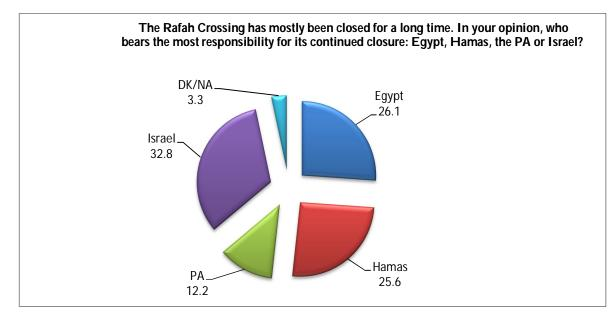
	Total	West Bank	Gaza
	n= 1200	n= 750	n=450
The PA is democratic	35.5	35.9	34.9
The PA is undemocratic	53.2	48.8	60.4
Don't know \setminus no answer	11.3	15.3	4.7

Q15. Some believe the PA is democratic while others think it is undemocratic. What do you think?



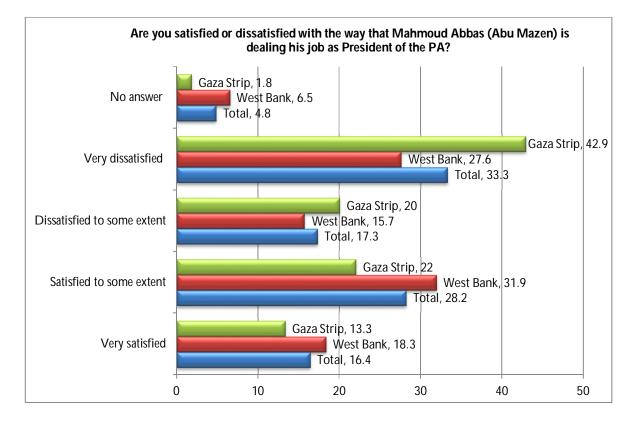
	Total	West Bank	Gaza
	n= 1200	n= 750	n=450
Egypt	26.1	25.9	26.4
Hamas	25.6	19.6	35.6
PA	12.2	10.8	14.4
Israel	32.8	40.1	20.7
Don't know $\ \ no$ answer	3.3	3.6	2.9

Q16. The Rafah Crossing has mostly been closed for a long time. In your opinion, who bears the most responsibility for its continued closure: Egypt, Hamas, the PA or Israel?



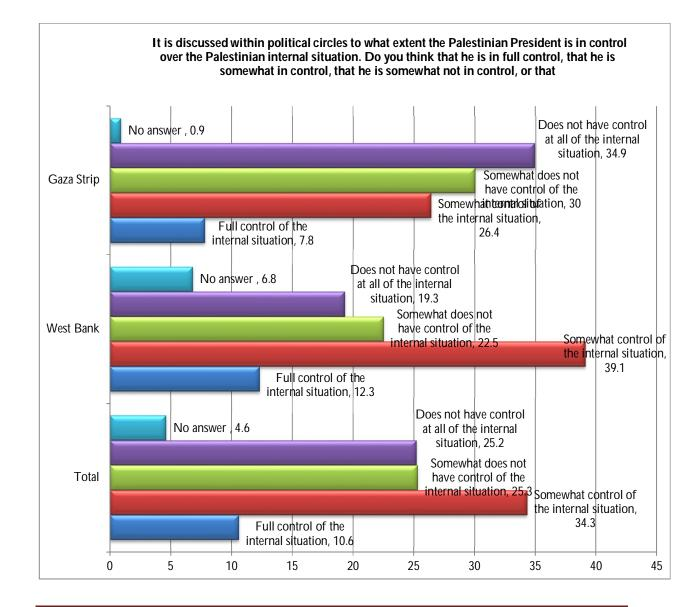
-	Total	West Bank	Gaza
	n= 1200	n= 750	n=450
Very satisfied	16.4	18.3	13.3
Satisfied to some extent	28.2	31.9	22.0
Dissatisfied to some extent	17.3	15.7	20.0
Very dissatisfied	33.3	27.6	42.9
No answer	4.8	6.5	1.8

Q17. Are you satisfied or dissatisfied with the way that Mahmoud Abbas (Abu Mazen) is dealing his job as President of the PA?



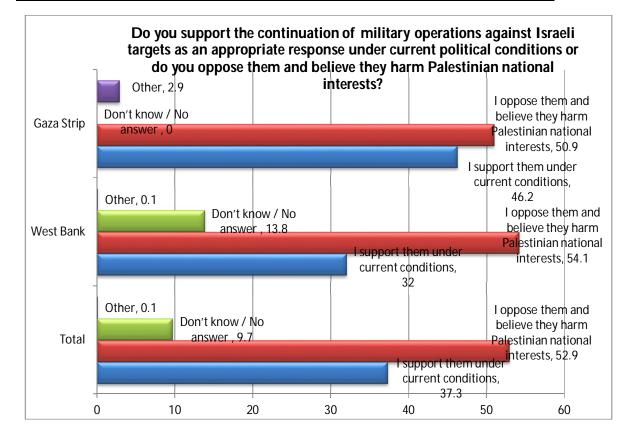
Q18. It is discussed within political circles to what extent the Palestinian President is in control over the Palestinian internal situation. Do you think that he is in full control, that he is somewhat in control, that he is somewhat not in control, or that he is not in control at all?

	Total	West Bank	Gaza
	n= 1200	n= 750	n=450
Full control of the internal	10.6	12.3	7.8
situation			
Somewhat control of the	34.3	39.1	26.4
internal situation			
Somewhat does not have	25.3	22.5	30.0
control of the internal situation			
Does not have control at all of	25.2	19.3	34.9
the internal situation			
No answer	4.6	6.8	0.9



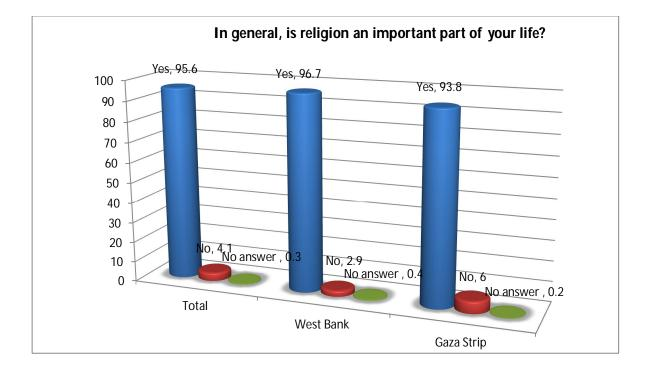
Q19. Do you support the continuation of military operations against Israeli targets as an appropriate response under current political conditions or do you oppose them and believe they harm Palestinian national interests?

	Total	West Bank	Gaza
	n= 1200	n= 750	n=450
I support them under current conditions	37.3	32.0	46.2
I oppose them and believe they harm Palestinian national interests	52.9	54.1	50.9
Other	0.1	0.1	0.0
Don't know \setminus no answer	9.7	13.8	2.9



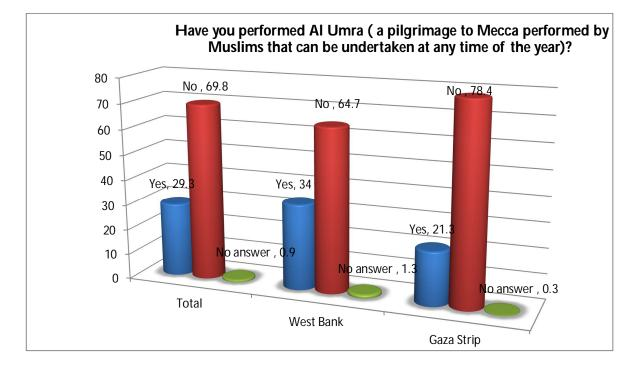
	Total	West Bank	Gaza
	n= 1200	n= 750	n=450
Yes	95.6	96.7	93.8
No	4.1	2.9	6.0
No answer	0.3	0.4	0.2

Q20. In general, is religion an important part of your life?



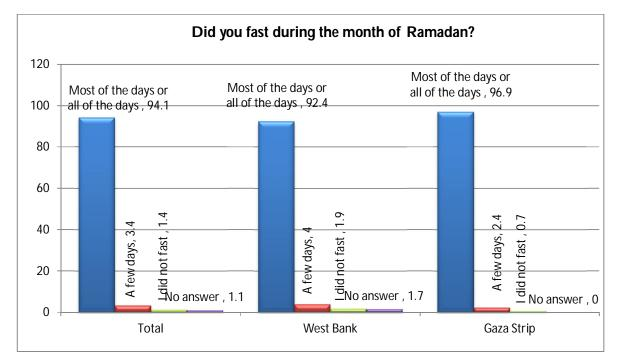
any time of the year).	T-4-1	West David	C
	Total	West Bank	Gaza
	n= 1200	n= 750	n=450
Yes	29.3	34.0	21.3
No	69.8	64.7	78.4
No answer	0.9	1.3	0.3

Q21. Have you performed Al Umra (a pilgrimage to Mecca performed by Muslims that can be undertaken at any time of the year)?



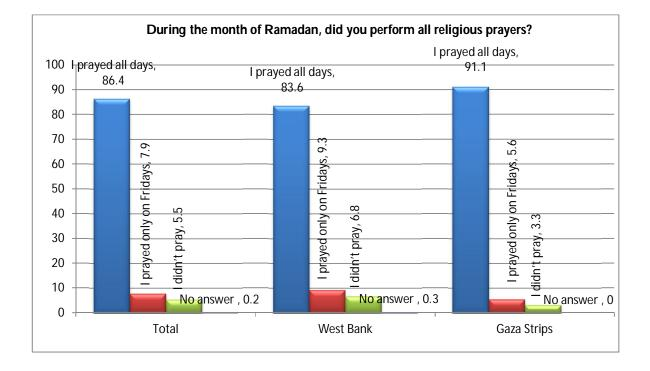
	Total	West Bank	Gaza
	n= 1200	n= 750	n=450
Most of the days or all of the	94.1	92.4	96.9
days			
A few days	3.4	4.0	2.4
I did not fast	1.4	1.9	0.7
No answer	1.1	1.7	0.0

Q22. Did you fast during the month of Ramadan?

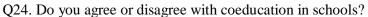


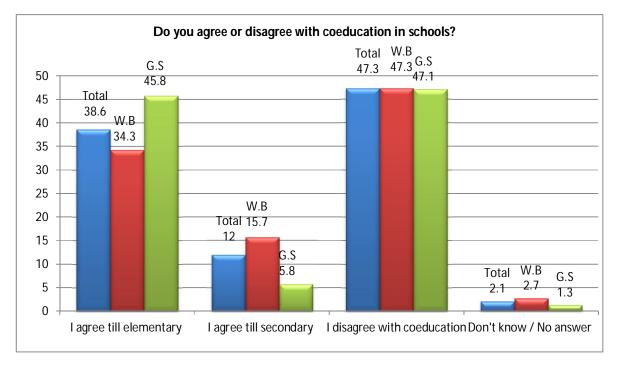
	Total	West Bank	Gaza
	n=1200	n= 750	n=450
I prayed all days	86.4	83.6	91.1
I prayed only on Fridays	7.9	9.3	5.6
I didn't pray	5.5	6.8	3.3
No answer	0.2	0.3	0.0

Q23. During the month of Ramadan, did you perform all religious prayers?



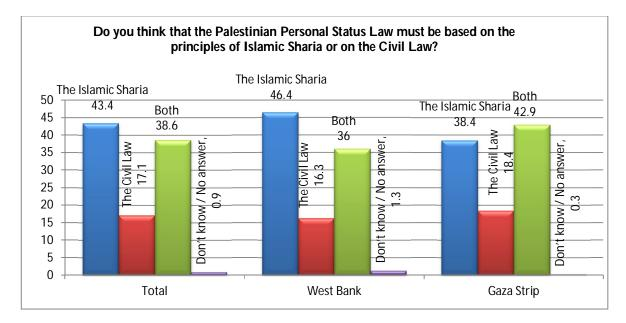
	Total	West Bank	Gaza
	n= 1200	n= 750	n=450
I agree till elementary	38.6	34.3	45.8
I agree till secondary	12.0	15.7	5.8
I disagree with coeducation	47.3	47.3	47.1
Don't know \setminus no answer	2.1	2.7	1.3





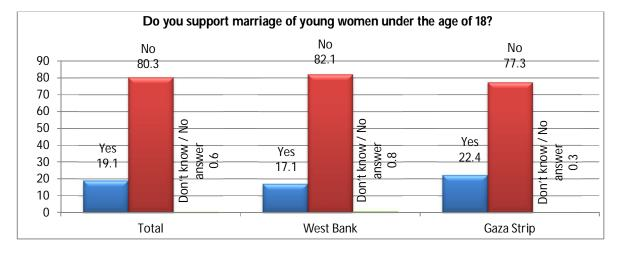
	Total	West Bank	Gaza
	n= 1200	n= 750	n=450
The Islamic Sharia	43.4	46.4	38.4
The Civil Law	17.1	16.3	18.4
Both	38.6	36.0	42.9
Don't know \setminus no answer	0.9	1.3	0.3

25. Do you think that the Palestinian Personal Status Law must be based on the principles of
Islamic Sharia or on the Civil Law?

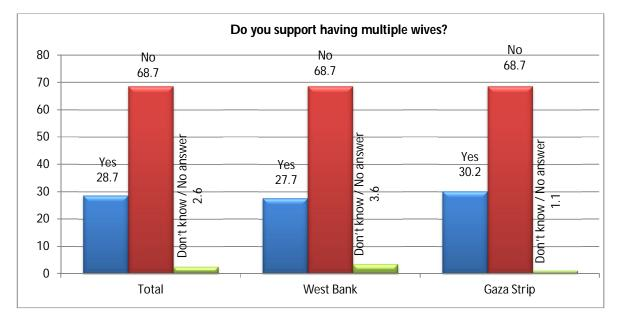


	Total	West Bank	Gaza
	n= 1200	n= 750	n=450
Yes	19.1	17.1	22.4
No	80.3	82.1	77.3
Don't know \setminus no answer	0.6	0.8	0.3

Q26. Do you support marriage of young women under the age of 18?



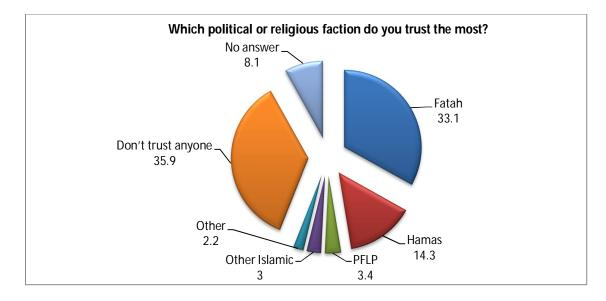
Q27. Do you support having multiple wives?				
	Total	West Bank	Gaza	
	n= 1200	n= 750	n=450	
Yes	28.7	27.7	30.2	
No	68.7	68.7	68.7	
Don't know \setminus no answer	2.6	3.6	1.1	



	Total	West Bank	Gaza
	n= 1200	n= 750	n=450
Fatah	33.1	32.4	34.2
Hamas	14.3	10.5	20.7
PFLP	3.4	3.5	3.3
Other Islamic factions	3.0	2.5	3.8
Others	2.2	2.7	1.3
Don't trust anyone	35.9	37.3	33.6
No answer	8.1	11.1	3.1

Q28. Which political or religious faction do you trust the most?

*This was an open-ended question no options were read to the interviewee



Q29. Which Palestinian personality do you trust the most	O29. Which Palestini	an personality do	o you trust the most?
--	----------------------	-------------------	-----------------------

	Total	West Bank	Gaza
	n= 1200	n=750	n=450
Mahmoud Abbas (Abu Mazen)	14.9	17.9	10.0
Marwan al-Barghouthi	9.3	7.7	11.8
Ismail Haniyeh	8.8	5.3	14.4
Mohammed Dahlan	4.7	1.3	10.2
Khaled Mish'al	3.8	3.5	4.2
Others	13.3	12.5	14.7
Don't trust anyone	35.9	39.1	30.7
No answer	9.3	12.7	4.0

*This was an open-ended question no options were read to the interviewee

